



Potentiality of Using Mycorrhizae and *Pseudomonas fluorescens* In Reducing the Effect of Water Shortage on Broccoli Plants



Dalia A Abd El-Fattah^{1*}, Fadl A Hashem², Ahmed A Farag³

1- Biological Agricultural Dept, Central Laboratory for Agricultural Climate, Agricultural Research Centre, 12411, Giza, Egypt

2- Agrometeorological Application Dept, Central Laboratory for Agricultural Climate, Agricultural Research Centre, 12411, Giza, Egypt

3- Climate Modification Dept, Central Laboratory for Agricultural Climate, Agricultural Research Centre 12411, Giza, Egypt

* Corresponding author: <u>Dalia.a.abdel-Fattah@arc.Sci.eg</u> https://doi.org/10.21608/ajs.2021.98841.1424

Received 4 October 2021; Accepted 8 December 2021

Keywords

Arbuscular mycorrhiza, *Pseudomonas fluorescens*, Microbial inoculants, Water use efficiency, Broccoli

Abstract: Accelerating global warming and water scarcity and improving water use efficiency are considered essential factors for achieving adequate crop development and productivity. Therefore, the authors targeted the use of arbuscular mycorrhizal fungi (AMF) and Pseudomonas fluorescens (Ps1) for improving the growth, productivity, and water use efficiency of broccoli plants (Brassica olercea L. var. italica, cv. Belstar F1) under various irrigation regimes i.e., 50, 75, and 100% of crop evapotranspiration (ETc). Two greenhouse experiments were carried out in clayey soil. The combined inoculation of endomycorrhizae and Ps. fluorescens (Ps1) improved water use efficiency and consequently vegetative growth and yield. Under the applied irrigation regime 75% ETc of broccoli inoculated with both endomycorrhizae and Ps. fluorescens (Ps1) showed higher head weight (616 and 647 gram) than those grown under the irrigation regime 75% ETc combined with endomycorrhizae (568 and 559 gram) during the two seasons, respectively. However, a minimum yield value of 149 and 142 grams per plant was recorded for uninoculated plants grown under a 50% irrigation regime during both seasons. In conclusion, the combined inoculation with endomycorrhizae and Ps. fluorescens (Ps1) under an irrigation regime of 75% ETc was the optimum combination for increasing water stress resistance and broccoli productivity under water scarcity circumstances.

1 Introduction

Broccoli (*Brassica oleracea* L. var. *italica*) belongs to the Brassicaceae family which is mainly found over the Mediterranean territory. Broccoli floret is enriched with minerals particularly Ca, K, S, P and Mg, in addition to micro-elements (Jigme et al 2015). A previous study (Zaicovski et al 2008) showed that broccoli plants subjected to water stress during the floret process were greener and more turgid additionally a decrease in crop output when compared to broccoli plants subjected to daily irrigation (Patle et al 2018).

Water has become a strategic priority risen to the top of the resource list due to population growth and climate change, which is already taking place and representing one of the most serious environmental challenges to our planet. Nowadays, plenty of studies have been conducted to investigate the optimal water demands under drought conditions to obtain the maximum crop productivity for sustainable agriculture development. Furthermore, pinpointing drought-resistant crop cultivars for each climatic element has become the main issue (Durak and Yıldırım 2017).

Mycorrhizae is the most widespread plant growth-promoting fungi that make a mutualistic relationship with plant roots and is capable of improving the nutritional status, growth, and productivity of various plants (Feddermann et al 2010). Under water stress, arbuscular mycorrhizal fungi (AMF) promote plant resistance by enlarging the surface root area into the soil and expanding their ramifying hyphae to the obtainable moisture zones for continual water absorption and translocation to plants (Smith and Read 2008). In addition, AMF increases the plant resistance to drought and improves the water-use efficiency of crops through supporting alternative physiological pathways (Abdel-Salam et al 2017).

Pseudomonas fluorescens is one of the wellknown plant growth-promoting rhizobacteria (PGPR), in the soil that stimulates plant growth and development, as well as immune systemic resistance (Qessaoui et al 2019).

Both AMF and *Pseudomonas fluorescens*, are vital parts of soil microorganisms, since they have a significant impact on plant growth, especially under stress conditions through influencing numerous crucial plant physiological processes, such as seed germination ratio, root development, and branching, photosynthetic rates, and phytohormone balance in the plants. Soil remediation, like re-aggregation of soil particles, ameliorate soil pH and salinity (Cheng et al 2021, Ahanger et al 2014).

The current study was carried out to investigate the potentiality of using AMF fungi and *Pseudomonas fluorescens* on broccoli plant's productivity and water use efficiency under different irrigation levels.

2 Materials and methods

2.1 Microorganisms treatment

Ps. fluorescens (Ps1) and a mixture of arbuscular mycorrhizal fungi (AMF) with a dominant *Glomus* sp. were obtained from Microbial Inoculants Center, Fac. Agric., Ain Shams Univ., Shubra El-Kheima, Cairo, Egypt. Each plantlet re-

ceived 5 mL of AMF spore suspension (50 spores/ml).

Ps. fluorescens (Ps1) maintained on king's medium (King et al 1954) supplemented with tryptophan (1 mM/L) as auxin precursor, was investigated for indole acetic acid (IAA), cytokinins, and gibberellic acid using (HPLC) according to Tien et al (1979). Five ml cultures containing $1x10^8$ cfu/ml were added to each plant at planting and after one month.

2.2 The cultivated plant

Broccoli plant (*Brassica olercea* L. var. *italica*, cv. Belstar F_1) was transplanted on the 23^{rd} and 25^{th} of September 2018 and 2019, respectively. The transplants were placed in raised beds 1 m in width; each bed had two rows, and the plant spacing was 0.3 m.

2.3 Application of chemical fertilizer to broccoli seedlings

In the control treatment, the chemical fertilizers were added during the season by the fertigation system at a rate of 66 kg N, and 46 kg K₂O per feddan as ammonium nitrate and potassium sulfate, respectively. Phosphorus was added before bed raising in the form of calcium triple superphosphate at a rate of 30 kg P_2O_5 per feddan as recommended by The Egyptian Ministry of Agriculture and Land Reclamation.

2.4 Experimental design

Two greenhouse experiments were conducted over the two successive seasons of 2018/2019 at the greenhouse of the Experimental Farm of Protected Cultivation Experimental Site, Agricultural Research Center (ARC), Giza Governorate, Egypt. The experiment was designed using different combinations between three different irrigation levels (50, 75, and 100% of crop evapotranspiration (ETc)) and two types of microbial inocula (Arbuscular mycorrhizal fungi and *Pseudomonas fluorescens* (Ps1)).

The experiment was arranged in a split-plot design with three replicates. The plot area was 10 m (length) x 2 m (width). Soil physical and chemical properties were examined (**Table 1**) as reported by Page et al (1982). With a dripper system of 4 L/h broccoli plants were irrigated. The fertigation system was scheduled to work daily, and the duration of irrigation time was adopted according to treatments. For each irrigation level, a flowmeter (Metrotec, EGYPT) has been installed and between each irrigation treatment, two meters were left.

Particle size distr	ibution,	Soluble cations, mmol _c			
%		L-1			
Sand	14.1	Ca ²⁺	14.1		
Silt	9.00	Mg^{2+}	10.1		
Clay	76.9	Na ⁺	10.2		
Textural class	Clayey	\mathbf{K}^+	4.82		
CaCO ₃ , g kg ⁻¹	15.0	Soluble anio L ⁻	, ,		
OM, g kg ⁻¹	10.1	CO3 ²⁻	0.00		
CEC, cmol _c kg ⁻¹	54.9	HCO ₃ -	6.42		
pH (1:2.5)	7.67	Cl-	11.4		
EC _e , dS m ⁻¹	2.71	SO_4^{2-}	18.6		

Table 1. Physicochemical analysis of soil used at the experimental site (0-30 cm depth)

The climatic data concerning weather parameters, such as (temperatures, humidity, solar radiation, wind speed, and evapotranspiration (ETo)) during both successive cultivation seasons (2018 and 2019) were obtained from the weather station, that belongs to the Central Laboratory for Agricultural Climate are demonstrated in **Table 2**.

2.5 Water requirements assessment

The total amount of irrigation water was calculated according to the methods described by the FAO Penman-Monteith (Allen et al 1998). This method strongly predicted ET_o correctly in a wide range of sites and climates. Calculations of irrigation levels were done as follows:

The potential evapotranspiration (ET_o) was calculated first:

$$ET_o = \frac{0.408\Delta \left(R_n - G\right) + \gamma \frac{900}{T + 273} u_2(e_s - e_a)}{\Delta + \gamma (1 + 0.34 u_2)} \tag{1}$$

Where:

ET_o = reference evapotranspiration (mm day⁻¹); Rn = net radiation at the crop surface (MJ m⁻² day⁻¹); G = soil heat flux density (MJ m⁻² day⁻¹); T = mean daily air temperature at 2 m height (°C); U₂ = wind speed at 2 m height (m s⁻¹); es = saturation vapor pressure (k Pa); ea = actual vapor pressure (k Pa); es - ea = saturation vapor pressure deficit (k Pa); Δ = slope vapor pressure curve (k Pa °C⁻¹); γ = psychrometric constant (k Pa °C⁻¹).

According to FAO (2012), the 2^{nd} step was to determine crop water consumptive use (ET_c), which was calculated by multiplying the reference crop evapotranspiration, ET_o, by a crop coefficient, K_c:

 $ET_c = ET_o * K_c \quad \dots \quad mm / day \dots \dots (2)$

Where:

ET_c crop evapotranspiration [mm day⁻¹]. K_c crop coefficient [dimensionless].

ET_o reference crop evapotranspiration [mm day⁻¹].

The irrigation requirements (IR) for each treatment were calculated as follows:

$$IR = (ET_o * K_c) * (LR) * 4.2 / Ea .(m3 / feddan/ day) (3)$$

Where:

LR % = Leaching requirement percentage.

Ea = the irrigation system's efficiency (assumed to be 85% of total applied water).

Leaching requirements were calculated based on Allen et al (1998).

According to FAO (1982), the water use efficiency (WUE) is the ratio of crop productivity (y) to the total amount of irrigation water used in the field throughout the growing season (IR),

WUE $(kg/m^3) = Y (kg)/IR (m^3)$

The irrigation water quantities for broccoli at the Dokki site throughout the two growing seasons are mentioned in **Table 3.**

Arab Univ J Agric Sci (2021) 29 (3) 859-871

	Г] emperatu	RH•••		SRAD**		Wind Speed		ETo			
Weeks•	Μ	lax	Mi	in	(%	6)	(MJ/m	^2/day)	(m.	/s)	(mm	day ⁻¹)
	2018	2019	2018	2019	2018	2019	2018	2019	2018	2019	2018	2019
1	36.2	38.8	20.0	22.5	47.6	42.4	21.4	25.8	2.56	2.56	3.79	3.96
2	34.8	37.6	21.6	21.7	51.6	44.0	18.8	25.1	3.14	2.58	3.74	3.65
3	31.3	36.7	18.1	21.4	53.0	46.1	19.2	23.9	2.51	2.97	3.70	3.34
4	30.4	35.6	17.2	20.7	56.7	48.9	18.2	22.3	2.27	2.87	3.69	3.16
5	30.9	35.3	18.1	19.9	45.8	47.4	16.9	22.1	2.81	2.89	2.72	3.09
6	31.7	34.7	15.0	19.4	46.6	47.7	17.1	21.0	2.97	2.45	2.79	2.60
7	27.0	34.9	15.3	19.8	57.8	46.0	14.1	20.0	1.73	2.75	2.66	2.81
8	25.3	35.1	13.7	19.3	57.9	51.6	13.6	19.0	2.12	2.68	2.17	2.37
10	26.3	31.1	13.9	19.2	58.7	54.0	13.2	15.6	2.25	2.96	2.26	2.28
11	24.4	27.9	12.8	16.5	54.2	65.4	12.8	15.0	1.78	2.74	2.11	2.00

Table 2. Climatic conditions of the experimental site during cultivation season 2018 / 2019

* The cultivation date started on the 23rd and 25th of September during the two studied seasons, respectively, and the experiment ended in the middle of December.

••SRAD = Solar Radiation (MJ/m²/day), •••RH = Relative Humidity, $ET_o = Evapotranspiration$ (mm/day).

Table 3. The average irrigation requirements forbroccoli plants under different irrigation levels

Irr	Irrigation Requirements, m ³ /feddan										
Se	ason 201	18	Season 2019								
100%	75%	50%	100%	75%	50%						
2580	1935	1290	2648	1986	1324						

2.6 Parameters measured

2.6.1 *Ps. fluorescens* (Ps1) population densities in the rhizosphere of broccoli plants

Total viable counts (cfu/g) of *Ps. fluorescens* (Ps1) were determined in the rhizosphere using the standard plate count on King's agar medium (King et al 1954) where three plants were randomly selected from each experimental plot at zero time, after 30, 60, and 90 days after sowing in each season.

2.6.2 Arbuscular mycorrhizal fungi (AMF) root colonization

Three plants were randomly selected from each experimental plot two months from infection to estimate mycorrhizal root infection ratio by visual observation of fungal colonization according to Phillips and Hayman (1970).

2.6.3 Plant growth parameters

Three plants were randomly selected from each experimental plot to estimate the growth parameters and yield of broccoli. The number of leaves per plant, fresh weight (g/plant), head weight (g), head length (cm), and head width (cm) were determined.

2.6.4 Biochemical analysis of the leaves

The selected broccoli leave samples were ovendried and digested in H_2SO_4/H_2O_2 mixture as described by Page et al (1982); the total nitrogen was determined using the micro-Kjeldahl method, as described by the FAO (1982). According to Watanabe and Olsen (1965), phosphorus concentration was evaluated using a Spectrophotometer (SPAD-502Plus). Potassium content was measured with a Flame photometer (flame photometer 410) as reported by Chapman and Pratt (1961).

2.6.5 Biochemical parameters in broccoli heads

Total soluble solids (TSS) were examined using the refractometer (ATC 2E) (AOAC 1990). Additionally, vitamin C determinations were performed according to the protocol of Pearson (1970). Protein contents were calculated using data obtained from total nitrogen contents using the micro-Kjeldahl method (AOAC 1990).

2.7 Statistical analysis

Data were presented as a mean of at least three independent replicates and statistically analyzed using the SAS program (SAS 1976). The difference among means was considered significant at $P \le 0.05$ referring to the LSD value according to Waller and Duncan (1969).

3 Results and Discussion

3.1 Growth regulators produced by *Ps. fluorescens* (Ps1)

Analysis of King's medium, *Ps. fluorescens* (Ps1) supernatant revealed the capability to produce zeatin (ZE), gibberellins (GAs), and indole-3-acetic acid (IAA), with concentrations of 159.0, 45.1, and 15.0 μ g/ml, respectively these results are compatible with those revealed by {Mona, 2017 #19}.

3.2 Endomycorrhizal colonization as influenced by different treatments

Results recorded in **Table 4** show that using *Ps. fluorescens* (Ps1) as a helper had a stimulatory effect on plant root infection with endomycorrhizae **Fig 1**, while the uninoculated plants showed no endomycorrhizal colonization at any of the irrigation levels. These results are compatible with Pivato et al (2009) as they reported that *Pseudomonas fluorescens* C7R12 promoted both the growth and root colonization by *Glomus mosseae* BEG12, indicating that it acted as endomycorrhizal helper bacteria. Barea et al (1998) reported that two different strains of *Pseudomonas fluorescens* stimulated spores germinating and mycelial development of *Glomus mosseae* in the soil as well as plant root colonization.

Table 4. Percentage of arbuscular mycorrhizal fungi (AMF) root colonization in association with *Ps. fluorescens* (Ps1) under different irrigation levels (ETc)

	Treatments	AMF Root colonization %
	Control	0
50%	AMF	90
ETc	AMF and Ps. fluorescens	96
EIC	(Ps1)	
	Ps. fluorescens (Ps1)	0
	Control	0
750/	AMF	81
75% ETc	AMF and Ps. fluorescens	87
EIC	(Ps1)	
	Ps. fluorescens (Ps1)	0
	Control	0
1000/	AMF	70
100% ETc	AMF and Ps. fluorescens	78
EIC	(Ps1)	
	Ps. fluorescens (Ps1)	0

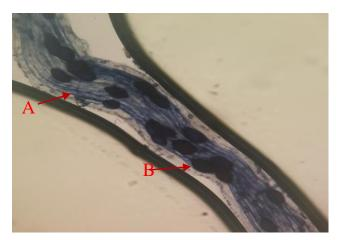


Fig 1. AMF fungal structures in Broccoli roots A) arbuscules B) vesicles

Intriguingly, the highest observed mycorrhizal colonization ratio was combined with inoculation with *Ps. fluorescens* (Ps1) under 50% ETc followed by plants inoculated with endomycorrhizal spores only under the same ETc level being 96 and 90 %, respectively.

3.3 Proliferation of Ps. fluorescens (Ps1)

Data illustrated by **Fig 2** reveal the average total viable count of *Ps. fluorescens* (Ps1) in the rhizosphere of broccoli plants as influenced by different water irrigation regimes and the combined inoculation with AMF in the two successive seasons of 2019/2020.

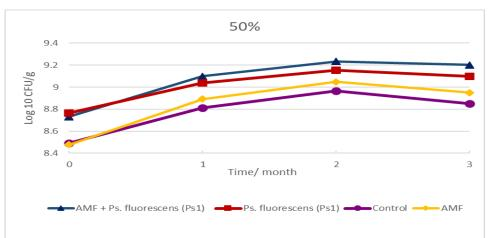
Generally, at zero time the initial population density of *Ps. fluorescens* (Ps1) in the rhizosphere of broccoli plants in all treatments ranged approximately from 8.44 to 8.78 $\times 10^7$ cfu/g dry rhizosphere soil. The population of *Ps. fluorescens* (Ps1) revealed a gradual increase in density followed by a slight decrease in all irrigation levels.

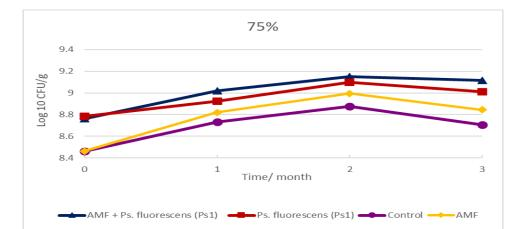
The densities of *Ps. fluorescens* (Ps1) as influenced by inoculation with AMF under 50% ETc are plotted in **Fig 2-a**. The *Ps. fluorescens* (Ps1) density after 60 days of cultivation reached, 17.0 x 10⁷, 15.0 x 10⁷, 11.2 x 10⁷ and 12.6 x 10⁷ cfu/g dry rhizosphere soil, in broccoli plants inoculated with AMF and *Ps. fluorescens* (Ps1), *Ps. fluorescens* (Ps1), AMF only and the uninoculated control in respective order.

Fig 2-b show that *Ps. fluorescens* (Ps1) density after 60 days of cultivation broccoli plants subjected to 75% ETc reached 4.2 x 10^7 , 12.5 x 10^7 , 9.9 x 10^7 , and 7.5 x 10^7 cfu/g dry rhizosphere soil, in broccoli plants inoculated with AMF and *Ps. fluorescens* (Ps1), *Ps. fluorescens* (Ps1), AMF only and the control treatments in respective order.

Data in **Fig 2-c** show that *Ps. fluorescens* (Ps1) density after 60 days of cultivation, reached 12.2 $\times 10^7$, 9.1 $\times 10^7$, 7.9 $\times 10^7$ and 6.4 $\times 10^7$ cfu/g dry rhizosphere, in broccoli plants inoculated with AMF and *Ps. fluorescens* (Ps1), *Ps. fluorescens* (Ps1), AMF only and the control in respective order.

Our results are compatible with Manaf and Zayed (2015), Edwards et al (1998)who indicated that inoculation of plants with endomycorrhizae and *Ps. fluorescens* had a synergistic effect on the population of both microorganisms in addition to increasing mycorrhizal root colonization percentage.





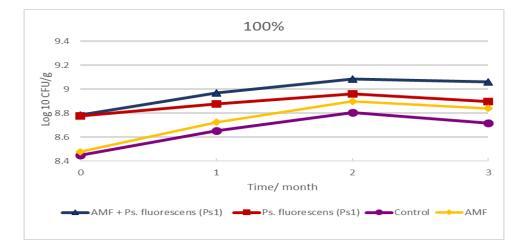


Fig 2. *Ps. fluorescens* (Ps1) counts in the rhizosphere of broccoli plants as affected by (A) %50 (B) 75% and (c) 100% of water requirements "irrigation levels" and the combined inoculation with AMF fungi.

3.4 Vegetative growth and yield of plants

Data displayed in Table 5 reveal the influence of different ETc treatments and different microbial inocula on the growth parameters of broccoli plants during two successive seasons (2018-2019). Generally, by estimating the effect of ETc it is clear that increasing the ETc reveals a significant increase in the number of leaves and total plant fresh weight in the two successive seasons. The highest significant increases in the number of leaves and total plant fresh weight were recorded with plants subjected to 100% ETc in the two seasons being 24.1 & 23.3 and 985 & 1028 g/plant respectively. While broccoli plants revealed a decrease in total chlorophyll by increasing the ETc, the highest significant total chlorophyll was recorded with plants subjected to 50% ETc being 63.1 and 60.3 µg Chl./cm respectively. The effect of different combinations between Ps. fluorescens (Ps1) and AMF on broccoli plants revealed that using both Ps. fluorescens (Ps1) and AMF on broccoli plants recorded the highest significant growth parameters in no. of leaves (24.3 & 23.8), total plant fresh weight (1208 and 1249 g/plant) and total chlorophyll 62.1 and 67.3 µg Chl./cm) in both seasons respectively.

The different combinations between ETc and biofertilizers (*Ps. fluorescens* (Ps1) and AMF) revealed the highest significant No. of leaves and total plants fresh weight with plants subjected to 100 ETc and inoculated with (*Ps. fluorescens* (Ps1) and AMF) in the two seasons being 26.8 & 26.4 and 1365&1501 g/plant respectively, while the highest chlorophyll content was recorded with plants subjected to 50% ETc and inoculated with *Ps. fluorescens* (Ps1) and AMF being 68.6 and 68.2 µg Chl/cm respectively.

It is clear in the current study that lower irrigation levels reduced the recorded plant growth parameters, which could be attributed to its effect on cell division in the meristems of the shoot and root as well as arresting cell growth. The reduction in photosynthetic rate induced by water scarcity is directly linked to the disturbance of cell division or expansion (Benabdellah et al 2011). In case of water stress, tissues to tissues water balance is disturbed, and the loss of turgor has negatively impacted cell development, therefore the cells keep small. Furthermore, the synthesis of the cell wall is affected by the reduction in cell development, which subsequently causes shrinking leaves and decreasing photosynthesis (Abdrabbo et al 2015, Asghari 2008). As a result of decreasing photosynthesis, the protein and chlorophyll are negatively impacted (Chen et al 2013).

			1 st season			2 nd season					
		Ν	Aicrobial ino	cula		Microbial inocula					
Irrigation	•AMF	••Ps1	AMF+Ps1	Control	Mean(B)	•AMF	••Ps1	AMF+Ps1	Control	Mean(B)	
level of ETc			No. of leav	es		No. of leaves					
50%	21.2 i	21.7 g	23.1 d	21.5 g	21.9 B	20.6 h	21.9 e	21.5 f	19.1 i	20.8 C	
75%	22.2 e	21.4 h	23.0 d	21.9 f	22.1 B	21.9 e	20.7 g	23.4 b	20.7 g	21.7 B	
100%	25.0 b	23.2 c	26.8 a	21.4 h	24.1 A	22.7 c	22.0 e	26.4 a	22.2 d	23.3 A	
Mean (A)	22.8 B	22.1 C	24.3 A	21.6 D		21.7 B	21.5 B	23.8 A	20.7 C		
	,	Total pla	nt fresh weig	ght (g/plai	nt)	Total plant fresh weight (g/plant)					
50%	738 g	539 i	998 e	473 ј	687 B	753 ef	539 i	1048 d	449 j	697 C	
75%	1090 d	770 f	1260 b	646 h	941 A	1068 d	737 g	1197 b	569 h	893 B	
100%	1161 c	737 g	1365 a	675 h	985 A	1150 c	770 f	1501 a	689 g	1028 A	
Mean (A)	996 B	682 C	1208 A	598 C		990 B	682 C	1249 A	569 D		
	To	otal chlor	ophyll µg C	hl./cm (SP	PAD)	To	otal chlor	rophyll µg C	hl./cm (SF	PAD)	
50%	67.5 b	67.2 b	68.6 a	49.1 h	63.1 A	64.1 c	60.2 d	68.2 a	48.5 h	60.3 A	
75%	61.1 d	55.6 e	62.5 c	46.5 i	56.5 B	57.0 f	58.0 e	67.9 a	46.7 i	57.4 B	
100%	54.3 f	53.2 g	55.1 ef	40.9 j	50.9 C	58.1 e	56.0 g	65.9 b	45.8 j	56.4 B	
Mean (A)	61.0 A	58.6 B	62.1 A	45.5 C		59.7 B	58.1 B	67.3 A	47.0 C		

Table 5. Vegetative growth parameters of broccoli plants as influenced by different irrigation levels and microbial inoculants throughout the two studied seasons of 2018 and 2019

•AMF Arbuscular mycorrhizal fungi, •• Ps1 Pseudomonas fluorescens (Ps1)

Data displayed in **Table 6** present the influence of different ETc treatments and different combinations between AMF and *Ps. fluorescens* (Ps1) on the yield and quality parameters of broccoli plants during two successive seasons (2018, 2019).

Generally, to estimate the effect of ETc it is clear that, 75% ETc revealed the highest significant increase in head weight, head length, and head width in the two successive seasons being 453 and 457 g/plant, 16.0 and 12.4 cm and 26.7 and 25.8 cm, while no significant differences were recorded in the head length of broccoli plants subjected to 75% and 100% ETc.

The different combinations between AMF and *Ps. fluorescens* (Ps1) in **Table 6** revealed that using both of *Ps. fluorescens* (Ps1) and AMF on broccoli plants recorded the highest significant yield and quality parameters in the two seasons being 465 and 476 g/plant for head weight, 18.8 and 15 cm for head length and 32.2 and 30.5 cm for head width respectively.

The different combination between ETc and biofertilizers (Ps. fluorescens (Ps1) and AMF) revealed the highest significant head weight and head width within plants subjected to 75% ETc and inoculated with (Ps. fluorescens (Ps1) and AMF) in the two successive seasons being 616 and 647 g/plant and 36.8 and 34.9 cm respectively. The highest significant head length in the first season was recorded within broccoli plants subjected to 75% ETc and inoculated by (Ps. fluorescens (Ps1) and AMF) being 19.5 cm while in the second season was recorded within plants subjected to 100% ETc and inoculated by (Ps. fluorescens (Ps1) and AMF) being 15.9 cm. The growth and biochemical constituents of plants could be elucidated by the capability of Pseudomonas spp. to stimulate some defense mechanisms in the plant toward biotic and abiotic stresses. For instance, they produce some biochemical signals such as indole acetic acid and gibberellins, leading to stimulation and boosting the length, expanding surface area, and the number of root tips. Accordingly, nutrient uptake is improved, and plant fresh, dry weights and yield increase under stress conditions (Hussain et al 2016, Neetu et al 2012).

			1 st season			2 nd season Microbial inocula					
Irrigation		Μ	icrobial inoc	cula							
level of ETc	•AMF	••Ps1	AMF+Ps1	Control	Mean (B)	•AMF	•Ps1	AMF+Ps1	Control	Mean (B)	
		Hea	d weight (g/j	plant)			Hea	d weight (g/	plant)		
50%	353 g	227 h	370 f	149 j	275 C	258 h	256 h	332 g	142 k	247 C	
75%	568 b	421 c	616 a	206 i	453 A	559 b	413 e	647 a	210 i	457 A	
100%	392 e	362 f	408 d	203 i	341 B	489 c	360 f	449 d	178 ј	369 B	
Mean (A)	438 B	337 C	465 A	186 D		435 B	343 C	476 A	177 D		
		H	ead length (cm)		Head length (cm)					
50%	16.5 e	10.8 i	18.7 b	8.60 k	13.7 C	12.8 e	8.93 j	14.2 cd	7.50 k	10.9 B	
75%	17.8 cd	15.0 f	19.5 a	11.7 h	16,0 A	14.3 c	10.9 h	15.0 b	9.34 i	12.4 A	
100%	17.3 d	14.1 g	18.3 bc	9.83 j	14.9 B	14.0 d	11.3 g	15.9 a	11.9 h	13.3 A	
Mean (A)	17.2 A	13.3 B	18.8 A	10.0 C		13.7 B	10.4 C	15.0 A	9.60 C		
		Н	ead width (o	em)			Н	lead width (cm)		
50%	23.6 e	20.4 g	27.8 d	11.2 ј	20.7 C	21.2 f	19.5 g	24.6 e	12.7 i	19.5 C	
75%	32.0 b	21.9 f	36.8 a	16.1 h	26.7 A	29.9 c	24.3 e	34.9 a	14.2 h	25.8 A	
100%	29.4 c	21.9 f	32.1 b	14.2 i	24.4 B	25.6 d	21.2 f	32.0 b	14.5 h	23.3 B	
Mean (A)	28.3 B	21.4 D	32.2 A	13.8 C		25.5 B	21.6 C	30.5 A	13.8 D		

 Table 6. Yield parameters of broccoli plants as influenced by different treatments throughout the two successive seasons of 2018 and 2019

•AMF Arbuscular mycorrhizal fungi, ••Ps1 *Pseudomonas fluorescens* (Ps1)

3.5 NPK contents in leaves

Data in **Table 7** shows the percentages of N, P, and K in broccoli plant leaves as influenced by different treatments throughout the 2018 and 2019 growing seasons.

Results show that the highest significant N, P, K contents in leaves were observed in 50% of ETc being 4.95, 0.63, and 2.55 in the first season and 5.00, 0.62, 2.45 in the second season, respectively. Regarding the use of different biofertilizers, the combined inoculation with AMF and *Ps. fluorescens* (Ps1) showed the highest significant content of N, P, and K in plant leaves being 4.88, 0.60, and 2.61 in the first season and 4.79, 0.58 and 2.57 in the second season respectively.

Concerning irrigation and inoculation interaction, the treatment of 50% ETc inoculated with AMF and *Ps. fluorescens* (Ps1) gave the highest significant nutrient content (N, P, and K) in plant leaves. Different researchers recorded that increasing the irrigation water level causes an increase in the leachability of the nutrients from the soil profile (Hashem et al 2014). Regarding the interaction among AMF and *Ps. fluorescens* (Ps1) it is clear that *Ps. fluorescens* (Ps1) enhances mutualistic interactions between plants and AMF, as well as the growth performance of mycorrhizal plants by causing better root structure that allows the extra radical hyphae to expand beyond plant rhizosphere depletion zones toward available moisture areas, which permits more effective absorption of water and low-mobile nutrients under water stress (Qurashi and Sabri 2012, Giri et al 2004).

Table 8, shows the effect of different irrigation levels on biochemical constituents of broccoli heads. The highest significant constituents were (6.22 and 6.50%) for TSS, (78.4 and 82.1 mg/100 g FW) for vitamin C, and (2.82 and 2.60 g/100 g FW) for protein were obtained when broccoli was supplied with irrigation water equal to 50% ETc.

The combined inoculation of broccoli plants by AMF and *Ps. fluorescens* (Ps1) significantly increased the TSS, vitamin C, and protein, during the two studied seasons being 7.06 and 6.845% for TSS, 77.0 and 87.3 mg/100 g FW for vitamin C and 3.09 and 3.03 g/100 g FW for protein.

With respect to the interaction between different irrigation levels and microbial inoculants, data revealed that the highest significant head chemical compounds were obtained by combined inoculation of AMF and *Ps. fluorescens* (Ps1) under 50% ETc during the two studied seasons being 7.47 and 7.56 % for TSS, 85.2 and 98.3 mg/100 g FW for vitamin C and 3.26 and 3.19 g/100 g FW for protein. While the lowest chemical compounds of broccoli plants were obtained by 100% ETc without inoculation. These results are compatible with (Emmanuel and Babalola 2020, Erdogan and Bagdatli 2017, Zhang et al 2011) who reported that mycorrhiza can delay drought effect

Table 7. Content of N, P, and K in leaves of broccoli plants as influenced by different treatments throughout the two seasons of 2018 and 2019

.			1st seasor	ı		2nd season				
Irrigation		Ν	/licrobial ino	cula		Microbial inocula				
level of ETc	•AMF	••Ps1	AMF+Ps1	Control	Mean(B)	•AMF	••Ps1	AMF+Ps1	Control	Mean(B)
OTEIC			N (%)					N (%)		
50%	5.39 b	4.41 c	5.94 a	4.06 ef	4.95 A	5.10 b	4.85 c	5.64 a	4.40 e	5.00 A
75%	4.13 de	3.99 f	4.51 c	3.78 g	4.10 B	4.07 fg	3.99 g	4.60 d	3.47 j	4.03 B
100%	3.85 g	3.64 h	4.21 d	3.64 h	3.83 C	3.82 h	3.68 i	4.12 f	3.43 j	3.76 C
Mean (A)	4.46 B	4.01 C	4.88 A	3.83 D		4.33 B	4.17 B	4.79 A	3.77 C	
			P (%)			P (%)				
50%	0.65 b	0.63 b	0.71 a	0.56 b	0.63 A	0.68 b	0.56 c	0.72 a	0.51 d	0.62 A
75%	0.49 de	0.47 ef	0.58 c	0.47 ef	0.50 B	0.52 d	0.45 ef	0.55 c	0.38 g	0.47 B
100%	0.43 g	0.45 fg	0.51 d	0.39 h	0.44 B	0.44 f	0.46 ef	0.48 e	0.33 h	0.43 B
Mean (A)	0.52 B	0.51 B	0.60 A	0.47 C		0.54 B	0.49 C	0.58 A	0.41 D	
			K (%)					K (%)		
50%	2.62 c	2.55 d	2.85 a	2.21 g	2.55 A	2.54 c	2.20 e	2.90 a	2.14 f	2.45 A
75%	2.48 e	2.22 fg	2.72 b	1.95 g	2.34 B	2.34 d	2.20 e	2.66 b	1.98 h	2.30 B
100%	2.08 h	1.80 i	2.27 f	1.81 i	1.99 C	1.98 h	2.08 g	2.15 e	1.80 i	1.99 C
Mean (A)	2.39 B	2.19 C	2.61 A	1.99 D		2.29 B	2.16 C	2.57 A	1.97 D	

•AMF -Arbuscular mycorrhizal fungi, ••Ps1 Pseudomonas fluorescens (Ps1)

T •			1st season					2nd seaso	n		
Irrigation		Ν	licrobial ino	cula		Microbial inocula					
level of ETc	•AMF	Ps1**	AMF+Ps1	Control	Mean(B)	•AMF	••Ps1	AMF+Ps1	Control	Mean(B)	
OLEIC			TSS (%)					TSS (%)			
50%	6.53 b	5.70 d	7.47 a	5.18 ef	6.22 A	6.46 c	5.99 e	7.56 a	5.99 e	6.50 A	
75%	6.01 c	5.23 e	7.55 a	4.85 g	5.91 B	6.31 d	6.19 d	6.74 b	5.45 f	6.17 B	
100%	5.15 f	4.71 g	6.16 c	4.21 h	5.06 C	4.98 g	4.67 h	6.21 d	5.08 g	5.23 C	
Mean (A)	5.89 B	5.21 BC	7.06 A	4.75 C		5.91 B	5.62 C	6.84 A	5.51 C		
			Vitamin C	1		Vitamin C					
			(mg/100 g F	W)		(mg/100 g FW)					
50%	83.0 b	75.8 c	85.2 a	69.4 e	78.4 A	87.7 b	78.8 d	98.3 a	63.4 h	82.1 A	
75%	70.7 de	63.2 f	74.4 c	54.0 h	65.6 B	81.1 c	76.4 e	87.5 b	72.8 f	79.5 B	
100%	63.4 f	57.6 g	71.4 d	45.6 i	59.5 C	69.3 g	60.0 i	75.9 e	57.6 j	65.7 C	
Mean (A)	72.4 B	65.5 C	77.0 A	56.3 D		79.4 B	71.7 C	87.3 A	64.6 D		
			Protein					Protein			
			(g/100 g FV	V)				(g/100 g FV	N)		
50%	3.24 a	2.43 d	3.26 a	2.35 e	2.82 A	2.88 b	2.45 c	3.19 a	1.86 e	2.60 A	
75%	3.06 b	2.30 e	3.11 b	1.85 g	2.58 B	3.07 ab	2.26 d	2.95 b	1.53 f	2.45 B	
100%	2.83 c	2.12 f	2.90 c	1.82 g	2.42 C	2.38 d	1.95 e	2.95 b	1.36 f	2.16 C	
Mean (A)	3.04 A	2.28 B	3.09 A	2.01 C		2.78 B	2.22 C	3.03 A	1.58 D		

Table 8. TSS (%), vitamin C, and protein contents in broccoli fruits as influenced by different treatments throughout the two seasons of 2018 and 2019

•AMF Arbuscular mycorrhizal fungi, ••Ps1 Pseudomonas fluorescens (Ps1)

according to the colonization ratio, which may vary according to irrigation levels, plant species, and some ecological parameters, especially under the low irrigation level (Polcyn et al 2019).

It is clear from the previous data that nutrient contents in the broccoli heads were lower under high irrigation levels compared to lower irrigation levels, which resulted in low yield quality. These results could be attributed to increasing irrigation levels, increased humidity in plants, and decreasing solidity, which decreased the quality of broccoli (Hashem and Abd-Elrahman 2016).

3.6 Water use efficiency (WUE)

Data in **Table 9** show the calculated WUE of broccoli plants under different irrigation levels and different combinations between AMF and *Ps. fluorescens* (Ps1) during the two studied seasons of 2018 and 2019.

The treatment of 75% ETc showed the highest significant values of WUE (2.34, and 2.30 kg/m³) in the two seasons respectively.

The effect of microbial inoculant treatments on water use efficiency was significantly noticeable during both seasons. The combined inoculation of AMF and *Ps. fluorescens* (Ps1) gave the highest significant WUE being 2.54 and 2.49 kg/ m^3 in the two seasons respectively followed by those inoculated by AMF. The lowest broccoli Water use efficiency was obtained with control groups during both seasons.

The combined inoculation of AMF and *Ps. fluorescens* (Ps1) combined with 75% ETc gave the highest significant values compared to the other treatments being 3.18 and 3.26 kg/ m³ followed by 50% ETc under the same treatment being 2.87 and 2.51 kg/ m³ in the two seasons respectively. These results agreed with those reported by Langeroodi et al (2020), and Rouphael et al (2015) who found that the addition of different combinations of biofertilizers especially the AMF improved the efficiency of water use and protected the plants from stress.

Increasing water use efficiency can be attributed to the combined inoculation of AMF and *Ps. fluorescens* (Ps1) as both of them improve the rate of delivering macro and micronutrients to the plants and improve crop resistance to water stress (Abdrabbo et al 2015). Supporting this notion, Jiao et al (2011) stated that inoculation of plants with AMF enhanced water use efficiency in vegetable plants by improving water absorption, leading to more efficient water usage.

			1st season			2nd season				
Irrigation		Μ	icrobial inoc	ula		Microbial inocula				
level of ETc	•AMF	••Ps1	AMF+Ps1	Control	Mean (B)	•AMF	••Ps1	AMF+Ps1	Control	Mean (B)
		W	UE (kg/ m ³)	•••		WUE (kg/ m^3)				
50%	2.74 c	1.76 e	2.87 bc	1.16 h	2.13 A	1.95 cd	1.93 def	2.51 b	1.07 g	1.87 B
75%	2.94 b	2.18 d	3.18 a	1.06 h	2.34 A	2.81 b	2.08 c	3.26 a	1.06 g	2.30 A
100%	1.52 efg	1.40 g	1.58 ef	0.79 i	1.32 B	1.85 ef	1.36 g	1.70 f	0.67 h	1.39 C
Mean (A)	2.40 A	1.78 B	2.54 A	1.00 C		2.20 B	1.79 C	2.49 A	0.93 D	

Table 9. Water use efficiency (WUE) of broccoli plants under different irrigation water levels and microbial inoculant types in the two seasons of 2018 and 2019

•AMF Arbuscular mycorrhizal fungi, ••Ps1 Pseudomonas fluorescens (Ps1), •••WUE Water use efficiency

4 Conclusion

This study can assume that using vesicular arbuscular mycorrhizal fungi (AMF) and *Ps. fluo-rescens* (Ps1) in combination with 75% of ETc of irrigation level for broccoli plants was a promising combination to increase the productivity under water stress management. Additionally, using arbuscular mycorrhizal fungi (AMF) and *Ps. fluo-rescens* (Ps1) improved the leaves and fruit's nutrient content especially the quality characteristics when combined with a low level of irrigation water which saved macronutrients, increased WUE of the studied plants, and ameliorate the adaptability to stress.

References

Abdel-Salam EA, Alatar A, El-Sheikh MA (2017) Inoculation with arbuscular mycorrhizal fungi alleviates harmful effects of drought stress on damask rose. *Saudi Journal of Biological Sciences* 25, 1772–1780.

https://doi.org/10.1016/j.sjbs.2017.10.015

Abdrabbo MAA, Hashem FA, AbulSoud MA, et al (2015) Sustainable production of cabbage using different irrigation levels and fertilizer types affecting some soil chemical characteristics. *International Journal of Plant and Soil Science* 8, 1–13. <u>http://dx.doi.org/10.9734/IJPSS/2015/17590</u>

Ahanger MA, Tyagi S, Wani MR, et al (2014) Drought Tolerance: Role of Organic Osmolytes, Growth Regulators, and Mineral Nutrients. In: Ahmad P, Wani MR (Eds) Physiological Mechanisms and Adaptation Strategies in Plants under Changing Environment, Springer, New York, pp 25–55. <u>https://doi.org/10.1007/978-1-4614-8591-9_2</u> Allen RG, Pereira LS, Raes D, et al (1998) Crop Evapotranspiration - Guidelines for computing crop water requirements. FAO Irrigation and Drainage paper 56, pp 15-79.

https://www.fao.org/3/X0490E/x0490e00.htm

AOAC (1990) Official Methods of Analysis. 15th Ed, Association of Official Analytical Chemists, Helrich K (Ed), Washington DC, USA. p 1015

Asghari HR (2008) Vesicular-arbuscular (VA) Mycorrhizae improve salinity tolerance in pre-inoculation subterranean clover (*Trifolium subterraneum*) seedlings. *International Journal of Plant Production* 2, 243-256. https://dx.doi.org/10.22069/jjpp.2012.616

Barea JM, Andrade G, Bianciotto V, et al (1998) Impact on arbuscular mycorrhiza formation of *Pseudomonas* strains used as inoculants for biocontrol of soilborne fungal plant pathogens. *Applied and Environmental Microbiology* 64, 2304-2307.

https://doi.org/10.1128/AEM.64.6.2304-2307.1998

Benabdellah K, Abbas Y, Abourouh M, et al (2011) Influence of two bacterial isolates from degraded and non-degraded soils and arbuscular mycorrhizae fungi isolated from semi-arid zone on the growth of *Trifolium repens* under drought conditions: mechanisms related to bacterial effectiveness. *European Journal of Soil Biology* 47, 303-309.

https://doi.org/10.1016/j.ejsobi.2011.07.004

Chapman HD, Pratt PF (1961) Methods of Analysis for Soils, Plants and Waters. *Soil Science* 93, p 68. https://doi.org/10.1097/00010694-196201000-00015

Chen L, Dodd IC, Theobald JC, et al (2013) The rhizobacterium *Variovorax paradoxus* 5C-2, containing ACC deaminase, promotes growth and development of *Arabidopsis thaliana via* an ethylene-dependent Pathway. *Journal of Experimental Botany* 64, 1565-1573. https://doi.org/10.1093/jxb/ert031 Cheng H, Zou Y, Wu Q, et al (2021) Arbuscular mycorrhizal fungi alleviate drought stress in trifoliate orange by regulating H⁺-ATPase activity and gene expression. *Frontiers in Plant Science* 12, 659694. <u>https://doi.org/10.3389/fpls.2021.659694</u>

Edwards SG, Young JPW, Fitter AH (1998) Interactions between *Pseudomonas fluorescens* biocontrol agents and *Glomus mosseae*, an arbuscular mycorrhizal fungus, within the rhizosphere. *FEMS Microbiology Letters* 166, 297-303. https://doi.org/10.1111/j.1574-6968.1998.tb13904.x

Emmanuel OC, Babalola OO (2020) Productivity and quality of horticultural crops through co-inoculation of arbuscular mycorrhizal fungi and plant growth promoting bacteria. *Microbiological Research* 239, 126569.

https://doi.org/10.1016/j.micres.2020.126569

Erdogan O, Bagdatli MC (2017) The effects of *Arbuscular Mycorrhizal* Fungi (AMF) and deficit irrigation levels on yield and growth parameters of the silage maize (*Zea mays* L.). *Fresenius Environmental Bulletin* 26, 2948-2955.

FAO (1982) The State of Food and Agriculture. World Review Livestock Production: A World Perspective. Rome, Italy, Series No 15. https://rb.gy/jnirbx

FAO (2012) The State of food insecurity in the world, Economic growth is necessary but not sufficient to accelerate reduction of hunger and malnutrition. Rome, Italy. 65pp

https://www.fao.org/3/i3027e/i3027e00.htm

Feddermann N, Finlay R, Boller T, et al (2010) Functional diversity in arbuscular mycorrhiza the role of gene expression, phosphorus nutrition and symbiotic efficiency. *Fungal Ecology* 3, 1–8. <u>https://doi.org/10.1016/j.funeco.2009.07.003</u>

Giri B, Kapoor R, Agarwal L, et al (2004) Preinoculation with arbuscular mycorrhizae helps *Acacia auriculiformis* grow in degraded Indian wasteland soil. *Communication in Soil Science and Plant Analysis* 35, 193-204.

https://doi.org/10.1081/CSS-120027643

Hashem FA, Abdrabbo MAA, Abou-El-Hassan S , et al (2014) Maximizing water use efficiency via different organic mulches and irrigation levels. *Research Journal of Agriculture and Biological Sciences* 10, 109-117. <u>https://rb.gy/4s7iws</u> Hashem FA, Abd-Elrahman SH (2016) Soil chemical characteristics and growth of broccoli and cauliflower plants as affected by liquid organic fertilizers and irrigation water levels. *Global Journal of Advanced Research* 3, 881-895.

Hussain MJ, Rannu RP, Razzak MA, et al (2016) Response of broccoli (*Brassica oleracia* L.) to different irrigation regimes. *The Agriculturists* 14, 98-106. <u>https://doi.org/10.3329/agric.v14i1.29106</u>

Jiao H, Chen Y, Lin X, et al (2011) Diversity of arbuscular mycorrhizal fungi in greenhouse soils continuously planted to watermelon in North China. *Mycorrhiza* 21, 681–688.

https://doi.org/10.1007/s00572-011-0377-z

Jigme, Jayamangkala N, Sutigoolabud P, et al (2015) The effect of organic fertilizers on growth and yield of broccoli (*Brassica oleracea* L. var. italica Plenck cv. Top Green). Journal of Organic Systems 10, 9–14.

King EO, Ward MK, Raney DE (1954) Two simple media for the demonstration of pyocyanin and fluorescin. *Journal of Laboratory and Clinical Medicine* 44, 301-307.

https://pubmed.ncbi.nlm.nih.gov/13184240/

Langeroodi ARS, Osipitan OA, Radicetti E, et al (2020) To what extent arbuscular mycorrhiza can protect chicory (*Cichorium intybus* L.) against drought stress. *Scientia Horticulturae* 263, 109119. https://doi.org/10.1016/j.scienta.2019.109109

Manaf HH, Zayed MS (2015) Productivity of cowpea as affected by salt stress in presence of endomycorrhizae and *Pseudomonas fluorescens*. *Annals of Agricultural Sciences* 60, 219-226.

https://doi.org/10.1016/j.aoas.2015.10.013

Neetu N, Aggarwal A, Tanwar A, et al (2012) Influence of arbuscular mycorrhizal fungi and *Pseudomonas fluorescens* at different superphosphate levels on linseed (*Linum usitatissimum* L.) growth response. *Chilean Journal of Agricultural Research* 72, 237-243.

http://dx.doi.org/10.4067/S0718-58392012000200012

Page AL, Miller RH, Keeney DR (1982) Methods of Soil Analysis, Part 2: Chemical and Microbiological Properties. American Society of Agronomy, Soil Science Society of America, Madison, Wisconsin, USA, p 1159.

https://doi.org/10.2134/agronmonogr9.2.2ed.frontmatter

Patle GT, Yadav SR, Pandey V (2018) Effect of irrigation levels and mulching on growth, yield and water use efficiency of cauliflower and broccoli in Perhumid ecoregion. *Multilogic in Science* 8, 188-191.

Pearson D (1970) The Chemical Analysis of Foods. 6th Ed, J & A Churchill, Ltd., London, UK. 591 p.

Phillips JM, Hayman DS (1970) Improved procedures for clearing roots and staining parasitic and vesicular-arbuscular mycorrhizal fungi for rapid assessment of infection. *Transactions of the British Mycological Society* 55, 158-161. https://doi.org/10.1016/S0007-1536(70)80110-3

Pivato B, Offre P, Marchelli S, et al (2009) Bacterial effects on arbuscular mycorrhizal fungi and mycorrhiza development as influenced by the bacteria, fungi, and host plant. *Mycorrhiza* 19, 81–90. https://doi.org/10.1007/s00572-008-0205-2

Polcyn W, Paluch-Lubawa E, Lehmann T, et al (2019) Arbuscular mycorrhiza in highly fertilized maize cultures alleviates short-term drought effects but does not improve fodder yield and quality. *Frontiers in Plant Science* 10, 496. https://doi.org/10.3389/fpls.2019.00496

Qessaoui R, Bouharroud R, Furze JN, et al (2019) Applications of new rhizobacteria *Pseudomonas* isolates in agroecology *via* fundamental processes complementing plant growth. *Scientific Reports* 9, 12832.

https://doi.org/10.1038/s41598-019-49216-8

Qurashi AW, Sabri AN (2012) Bacterial exopolysaccharide and biofilm formation stimulate chickpea growth and soil aggregation under salt stress. *Brazilian Journal of Microbiology* 43, 1183-1191. https://europepmc.org/article/med/24031943

Rouphael Y, Franken P, Schneider C, et al (2015) Arbuscular mycorrhizal fungi act as biostimulants in horticultural crops. *Scientia Horticulturae* 196, 91-108. <u>https://doi.org/10.1016/j.scienta.2015.09.002</u>

SAS (1976) Statistical analysis system, version (9), SAS user's guide: Statistical. SAS Institute Inc. Editors. Cary. N.C., USA. <u>https://rb.gy/qey7zj</u>

Smith SE, Read DJ (2008). Mycorrhizal Symbiosis, 3rd Ed. NY: Academic, New York, USA, pp 42-90. 10.1016/B978-0-12-370526-6.X5001-6

Tien TM, Gaskins MH, Hubbell DH (1979) Plant growth substances produced by *Azospirillum brasilense* and their effect on the growth of pearl millet (*Pennisetum americanum* L.). *Applied and Environmental Microbiology* 37, 1016-1024.

https://doi.org/10.1128/aem.37.5.1016-1024.1979

Waller RA, Duncan DB (1969) A bayes rule for the symmetric multiple comparisons problem, *Journal of the American Statistical Association* 64, 1484-1503. https://doi.org/10.2307/2286085

Watanabe FS, Olsen SR (1965) Test of an ascorbic acid method for determining phosphorus in water and NaHCO₃ extracts from soils. *Soil Science Society of America Journal* 29, 677-678.

https://doi.org/10.2136/sssaj1965.0361599500290006 0025x

Yıldırım M, Durak E (2017) Yield and quality compounds of broccoli (*Brassica oleracea* L.cv. Beaumont) as affected by different irrigation levels. *COMU Journal of Agriculture Faculty* 5, 13–20.

https://dergipark.org.tr/en/pub/comuagri/issue/30924/2 94760

Zaicovski CB, Zimmerman T, Nora L, et al (2008) Water stress increases cytokinin biosynthesis and delays postharvest yellowing of broccoli florets. *Postharvest Biology and Technology* 49, 436-439. https://doi.org/10.1016/j.postharvbio.2008.02.001

Zayed MS, Hegazi GAEM, Salem HM, et al (2017) Role of endomycorrhizae and *Pseudomonas fluorescens* on the acclimatization of micropropagated *Stevia rebaudiana* Bert. plantlets. *African Journal of Plant Science* 3, 38-47.

https://doi.org/10.5897/AJPS2016.1494

Zhang GY, Zhang LP, Wei MF, et al (2011) Effect of arbuscular mycorrhizal fungi, organic fertilizer and soil sterilization on maize growth. *Acta Ecologica Sinica* 31, 192-196.

https://doi.org/10.1016/j.chnaes.2011.04.005